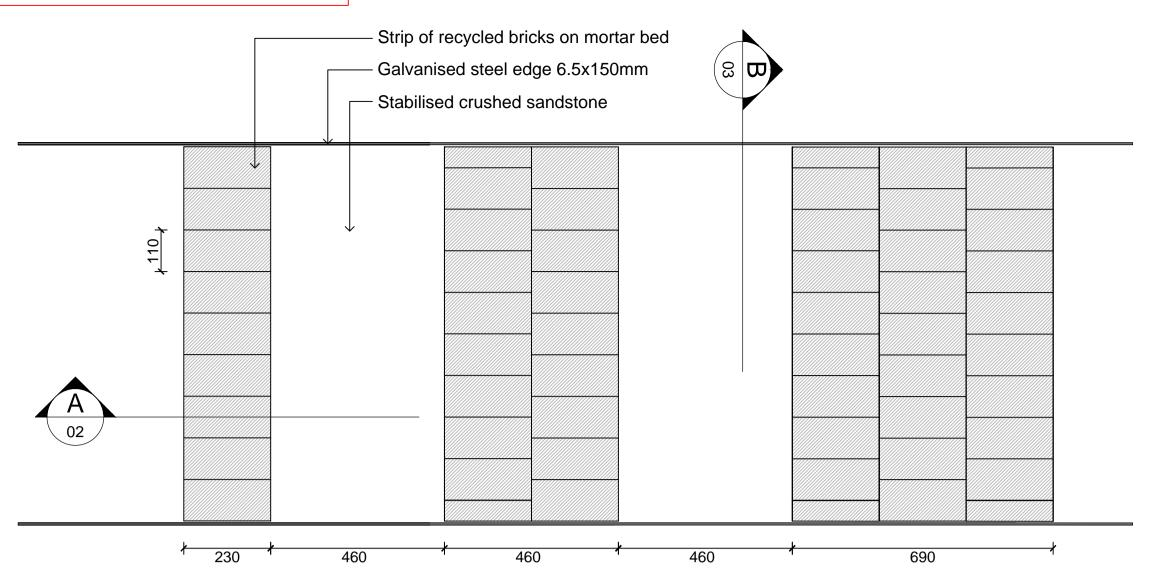
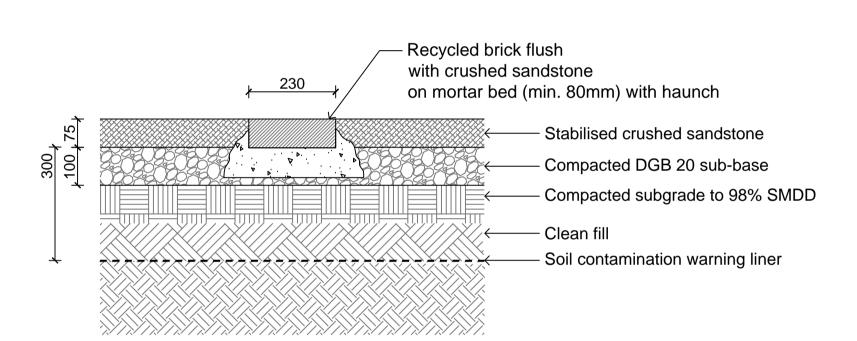
## SHEET IN COLOUR

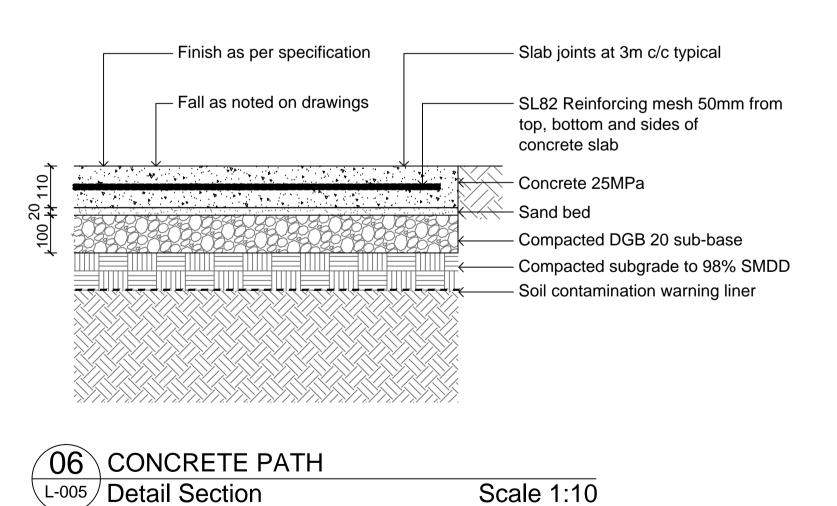


01 STABILISED CRUSHED SANDSTONE PATH WITH BRICK STRIPS
L-005 Detail Plan Scale 1:10



O2 STABILISED CRUSHED SANDSTONE PATH WITH BRICK STRIPS

L-005 Detail Longitudinal-Section A - from Detail O1 Scale 1:10



16mm steel rods at max. 1m spacing
250mm long below plate

Hot dipped galvanised steel edge with bullnose top (6.5mm)
2x150mm raised 10mm above path level
held by steel rods, as per Detail

crossfall min. 2%

Stabilised crushed sandstone

Compacted DGB 20 sub-base

Compacted subgrade to 98% SMDD

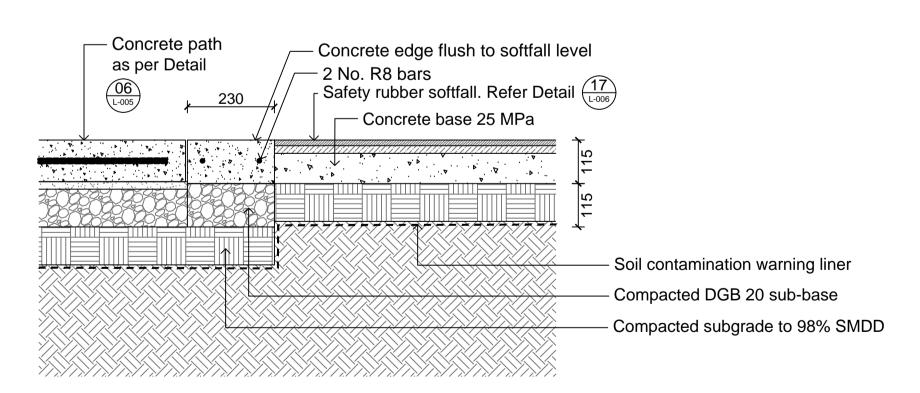
Soil contamination warning liner

Clean fill

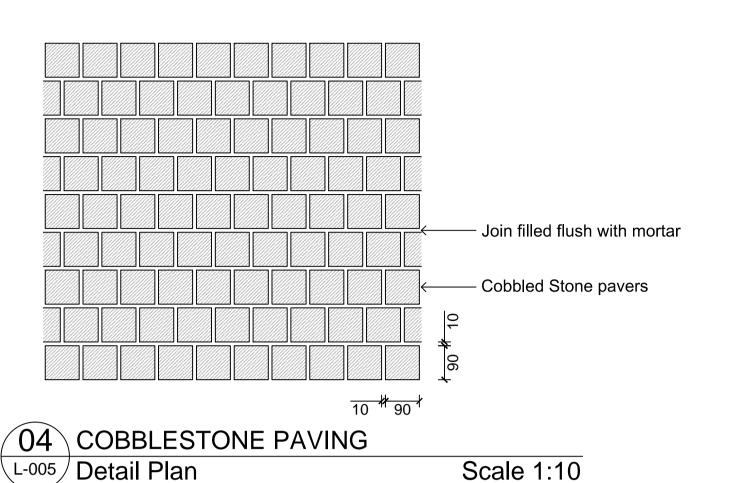
NOTE: paint all steelwork below ground with 2 coats of bituminous paint

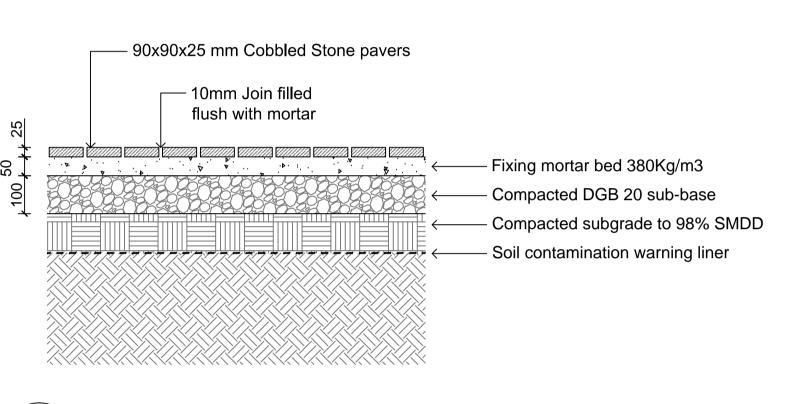
O3 STABILISED CRUSHED SANDSTONE PATH

L-005 Detail Cross-Section B - from Detail O1 Scale 1:10

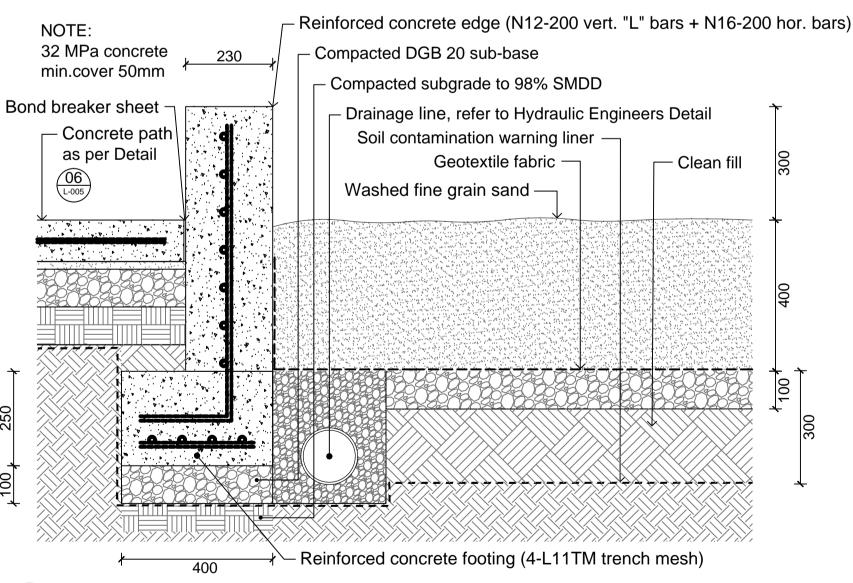


O7 CONCRETE EDGE TO SOFTFALL 0-2 YEARS PLAYSPACE
L-005 Detail Section Scale 1:10










O8 CONCRETE EDGE TO SANDPIT 0-2 YEARS PLAYSPACE
L-005 Detail Section Scale 1:10



0 | 10 | 20 | 30 | 40 | 50 | 60 | 70 | 80 | 90 | 100mm ON ORIGINAL

Suite 3, 38 Albany Street
St Leonards NSW 2065
T (02) 9906 6636
F (02) 9906 6634
E office@corkeryconsulting.com
www.corkeryconsulting.com

Dillon & Savage Architects

IN COLLABORATION WITH

40 Quinton Rd, Manly, 2095
Phone: (02) 9977 3714 Fax: (02) 9977 8215
email: dsarchs@bigpond.net.au



DETAILS SHEET 1 OF 13

PROPOSED C

PROPOSED CHILD CARE CENTRE LEICHHARDT PARK SCALE
AS SHOWN

CONSTRUCTION ISSUE

NORTH

DRAWN BY
EH

ORIGINAL MEDIA SIZE
A1

PHASE
IFC

STATUS

CONSTRUCTION ISSUE

L-005